SPECIFICATION FOR APPROVAL

Product	MAGNETIC BUZZER INDICATOR
Part No.	AX-1205-P3
Customer	
Approval	

Approved By	Checked By	Made By



A & B Components

http://www.speaker-tw.com

AX-1205-P3

	Items	Units	Specifications		;	Conditions	
01	Rated Voltage	VDC	5			Volts D.C.	
02	Operating Voltage	VDC			3 ~7		Volts D.C
03	Mean Current	mA (Max)	30			Applying rated voltage	
04	Direct Current Resistance	Ohm	None				
05	Sound Output	dBA (min)	85			Distance at 10cm, applying rated voltage	
06	Basic Frequency	Hz	3100± 300				
07	Operating Temp.	$^{\circ}$	-40 ~ +85				
80	Storage Temp.	$^{\circ}$	-50 ~ +95				
09	Dimension	mm	Φ	12	Height	7.5	See attached drawing.
10	Weight	Gram	2				
11	Terminal		Two PIN			See attached drawing.	

XStandard Conditions:

Temperature $15 \sim 35^{\circ}$ C

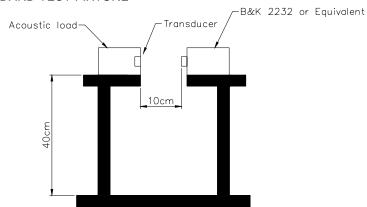
Humidity 25 ~ 80 %

Air pressure 860 ~ 1060 HPa.

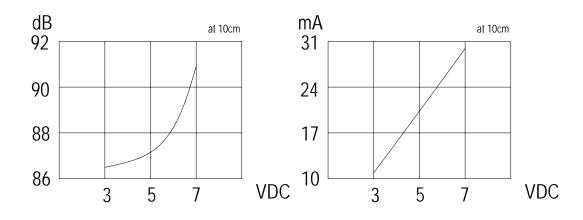
If the result is doubtful, should retested with the conditions below: Temp. $20\pm2^{\circ}$ C, Humidity $60 \sim 70 \%$, Air pressure $860 \sim 1060$ HPa.

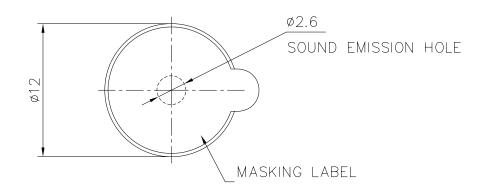
*Note: As this product is not protected from foreign material entering, please make sure that any foreign materials(e.g. magnetic powder, washing solved, flux, corrosive gas)do not enter this product in your production processes. The functional degradation(e.g. SPL down)may occur if foreign material enter it.

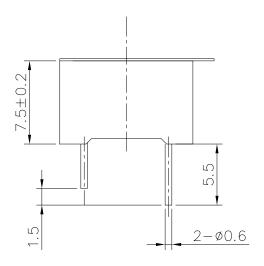
STANDARD TEST FIXTURE

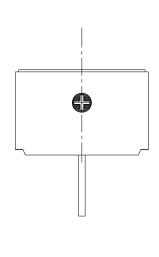


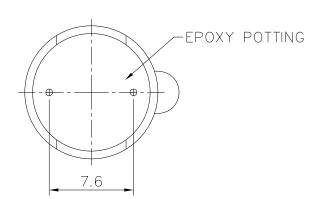
Characteristic











TITLE: SOUND TRANSDUCER DIMENSIONS			DRAWN:	Richard	06/18/2003	SCALE: 3/1	SHEET: 1	of 1
			DESIGNED.	R&D DEP.		611116.	mm	
PART NO.	P^{ART-NO} . $AX-1205-P3$		CHECKED:			TOLERANCE UNLESS OTHE		CIFIFD:
DWG NO.	D.E.E. 0.004	/	APPROVAL:			ONE PLACE	$DECIMAL \pm$	***
<i>D</i> 11 0 11 0.	DTT-2084		MATERIAL:	NORYL		TWO PLACE . THREE PLAC	DECIMAL ± 'E DECIMAL	

A & B Components

RELIABILITY TEST

AX-1205-P3

	Item	Test conditions	Evaluation standard		
01	High temp. Storage life	The part shall be capable of withstanding a storage Temperature of 95°C for 96 hours.			
02	Low temp. Storage life	The part shall be capable of withstanding a storage Temperature of -50°C for 96 hours.			
03	Temp.cycle	The part shall be subjected 10 cycles. One cycle shall consist of; 95°C -50°C 30min 30min	After the test the part shall meet specifications without Any degradation and performance except S.P.L S.P.L shall be 77dB or		
04	Temp./Humidity	The part shall be subjected 10 cycles. One cycle shall be 8 hours and consist of; 95℃ 25℃ a b c 2.5hrs a,b:90~98%RH c:80~98%RH	more.		

RELIABILITY TEST AX-1205-P3

	Item	Test conditions	Evaluation standard		
05	Vibration	The part shall be subjected to a vibration cycle of 10Hz to 55Hz to 10Hz in a period of 1 minute. Total peak amplitude shall be 1.52mm (9.3G). The vibration test shall consist of 2 hours per plane in each three mutually perpendicular planes for a total time Of 6 hours.			
06	Fixed drop	The part shall be mounted on 100g jig(standard pc board) and dropped from a height of 152cm onto a concrete floor 5 times in each 6 planes. (a total of 30 times)	After the test the part shall meet specifications		
07	Free drop	without Any degradation and performance except S.P.L			
08	Operating life	 Ordinary temperature The part shall be subjected to 1000 hours at room temperature (25 ±10°C) with 5V applied. High temperature The part shall be subjected to 500 hours at 85°C with 5V applied. Low temperature The part shall be subjected to 500 hours at -40°C with 5V applied. 	S.P.L shall be 77dB or more.		